JPMorgan Chase & Co.

Diversified Banks United States of America NYS:JPM

ESG Risk Rating

ESG Risk Score

29.0

Updated Jul 6, 2022

+1.0

Momentum

ESG Risk Rating

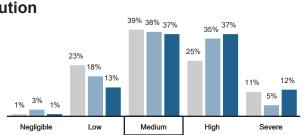
Medium Risk



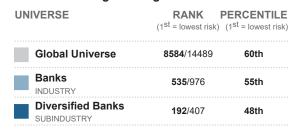
ESG Globes Rating



ESG Risk Rating Category Distribution



ESG Risk Rating Ranking



Peers Comparison

Peers (Market cap \$161.8 - \$338.8bn)	Exposure	Management	ESG Risk Rating
1. Bank of America Corp.	53.2 Medium	53.3 Strong	26.8 Medium
2. JPMorgan Chase & Co.	53.3 Medium	49.1 Average	29.0 Medium
3. China Construction Bank Corp.	49.5 Medium	40.0 Average	31.0 High
4. Wells Fargo & Co.	55.9 High	44.3 Average	32.8 High
5. Industrial & Commercial Bank of China Ltd.	48.2 Medium	26.9 Average	36.0 High

Barclays Plc

Diversified Banks United Kingdom LON:BARC

ESG Risk Rating

ESG Risk Score

24.3

Updated Mar 27, 2022 Mo

+0.0

Momentum

ESG Risk Rating

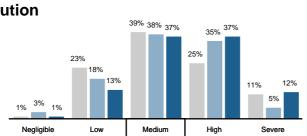
Medium Risk



ESG Globes Rating



ESG Risk Rating Category Distribution



ESG Risk Rating Ranking

(1 St = lowest risk) (1 st = lowest risk)
5926 /14489	41st
336 /976	35th
124 /407	31st
	(1 st = lowest risk) (5926 /14489 336 /976

Peers Comparison

Peers (Market cap \$30.3 - \$31.6bn)	Exposure	Management	ESG Risk Rating
1. NatWest Group Plc	44.7 Medium	63.7 Strong	17.7 Low
2. DNB Bank ASA	43.2 Medium	61.7 Strong	17.8 Low
3. Hang Seng Bank Ltd.	40.5 Medium	52.9 Strong	20.1 Medium
4. Barclays Plc	52.7 Medium	57.6 Strong	24.3 Medium
5. Shanghai Pudong Development Bank Co., Ltd.	45.5 Medium	18.9 Weak	37.3 High